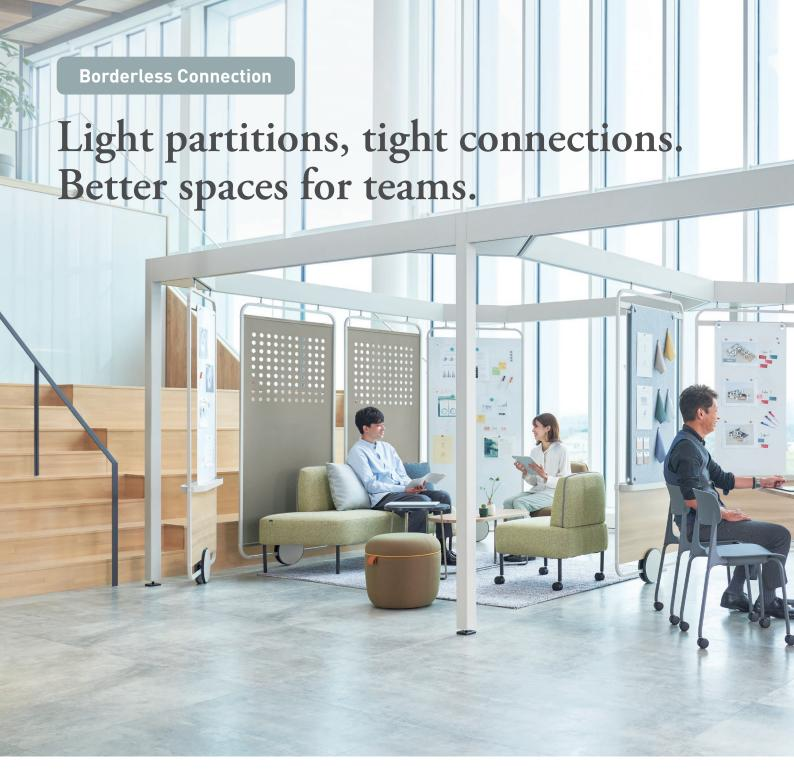
Lives Post + Beam okamura



From a sense of belonging to a culture of innovation

Subtle, adjustable boundaries, offer places for authentic conversations, that build trust, care and a sense of belonging. These powerful connections will help teams collaborate more effectively and contribute to a creative and innovative team culture.



reddot winner 2023











A "room-within-a-room" to create diverse spaces

Lives Post + Beam is a simple, modular system that can shape a range of new spaces in the open-plan office. The post and beam structure helps define zones that invite teams into diverse settings. A comfortable 'room within a room' can help teams to share and connect together. The system is simple to install, and requires no major construction work.

Open meeting area

Movable whiteboard panels together with chairs and tables on casters, create highly flexible spaces for meetings.



Add a café setting

This central café zone combines a high counter bench and chairs for spontaneous catchups. Fixed panels shield working teams on one side and create a casual lounge zone on the other.



Enhance a team project space

Create a comfortable working space for project teams—add shelves for shared work tools and supplies.



Module





Fixed panel beams



Fixed panel beams + middle beam




Movable panel beams (4 sides with rails)



Movable panel beams (3 sides with rails)



Single unit



Add-on unit

Install Lives Post+Beamas a single unit, or create even more spaces with add-on units.

		Beam standard lengths*1				Beam extended lengths*2	
		94 1/2" (2,400)	106" (2,700)	126" (3,200)	141 3/4" (3,600)	141 3/4" (3,600)	189 5/16" (4,800)
Standard	Stand alone	•	•	•	•	•	•
	Add-on	•	•	•	•	•	•
Standard + middle beam	Stand alone	•	•	•	•	•	•
	Add-on	•	•	•	•	•	•
Panel rails: 4 sides	Stand alone	•	•	•	•	•	•
	Add-on	•	•	•	•	•	•
Panel rails: 3 sides	Stand alone	•	•	•	•	•	•
	Add-on	•	•	•	•	•	•

inches(mm)

 $^{^{*1}}$ Standard length beams are a single piece *2 Extended length beams are made of two interlocking pieces for easier assembly

How it works

Flexible layout changes

Light and easy to slide, the movable panels offer flexibility. Teams can simply adjust the boundaries for different activities or group sizes, at any time.



Innovative angled rail

An angled rail allows movable panels to slide across the post. A T-junction 'turning bay' lets the team flip panels from front to back, or rearrange their order along the beam.



Sliding across the post

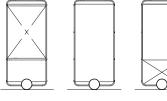
Flipping panels from front to back

Panels

There are three types of panels: movable panels, fixed panels and full fixed panels. Full fixed panels are like an enclosed wall from beam to floor, while other panel types are semi enclosed, with a gap above and below. Open + spandrel panels can be equipped with accessories such as a whiteboard, a soundabsorbing felt board, or a transparent acrylic board that can be used for writing and that does not obstruct the view.

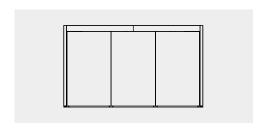


Movable Panel

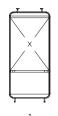


- 1. Open + Spandrel
- 2. Whiteboard
- 3. Whiteboard + Spandrel
- 4. Monitor + Open
- 5. Felt

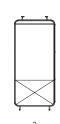
Full fixed panel



Fixed Panel













Accessory

- Whiteboard
- Wire
- Acrylic board
- Felt hoard

Surfaces

Lives Post + Beam has a larger color and texture selection than conventional products, so matching office décor is easy. The matte-texture paint finishes work especially well with subdued interior styles.







Matte texture paint colors

Color

Steel colors



Whiteboard

Additional steel colors for spandrel wall

ZE61	ZE50	ZE62	ZE63	ZC68
Light	Natural	Medium	Dark	Whiteboard

Felt panel colors



Certification





okamura