

# Issued July 2019



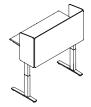
### **Statement of Line**

### Work table | P2-12

#### Free standing type → P4







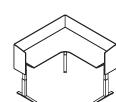
With front screen

With front and side

### L-shaped type $\rightarrow$ P5



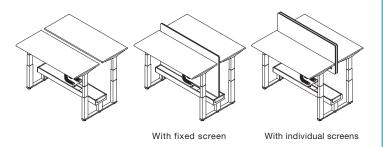




With front screen

With front and side screens

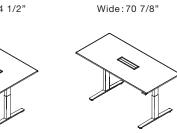
#### Bench type → P6



#### Conference table | P13-14

#### 2-column table

Wide: 82 3/4", 94 1/2"



With cable opening

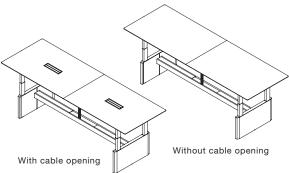
Wide: 82 3/4", 94 1/2"





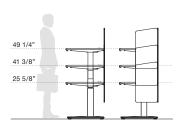
Without cable opening

### 4-column table - wide type





### **Basic Table Specifications**



You can adjust the table top height within the range from 25 5/8" to 49 1/4".

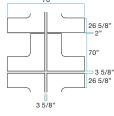
\*With a safety reverse function that moves the desk approximately 1inch backward (approximately 1 1/8" when the desk is moved slowly) immediately when the desk hits an obstacle as standard \*Rated voltage: 120V, rated frequency: 60Hz \*Rated power consumption: free standing type: 300W L-shaped type: 450W bench type: 600W (300W per seat)

When laying out tables, be sure to leave the amount of space indicated below between them to ensure safety. 3 5/8 70" 72' 26 5/8"



70" 72'

70" 72'



L-shaped type

### **Customizable Type**

#### ■Control panel





The lever type control panels allow you to lift or lower the desk more intuitively. You can select from two versions: the one with indicator including a height display and a memory function which allows you to save your three preferred heights, the simpler one without indicator which only includes a lifting and lowering function.

#### ■Table top edge





A sloped edge with a smooth, round surface that remains comfortable even if you lean on it with your arms. You can also select a more linear and sharper knife edge.

### Color

### ■Leg color





### ■ Table top color \*Anti-fingerprint laminate













ZF97 White

MG07 White

MK17 Neo Wood Light

MK18 Neo Wood Medium

MK19 Neo Wood Dark

MX51\* Prize Wood Light

MX52\* Prize Wood Medium

MX53\* Prize Wood Dark









#### Desk combination code

Combination		Part name / code		Combination		Part name / code		Combination	Part name / code		
code		Table top	Body	code		Table top	Body	code		Table top	Body
MY31	MG99	MG07 (Laminate: White)		MY21	MG99	MG07 (Laminate: White)		MY11	MG99	MG07 (Laminate: White)	
(White)	IVIG99	G939 (Edge: White)		(White)	MG99	G939 (Edge: White)		(White)	MG99	G939 (Edge: White)	
MY32	MK37	MK17 (Laminate: Neo Wood Light)		MY22	MK37	MK17 (Laminate: Neo Wood Light)	]	MY12	MK37	MK17 (Laminate: Neo Wood Light)	]
(Neo Wood Light)	IVINO	G947 (Edge: Neo Wood Light)	(Neo Wood Light)			G947 (Edge: Neo Wood Light)	]	(Neo Wood Light)	IVINO	G947 (Edge: Neo Wood Light)	
MY33	MK38	MK18 (Laminate: Neo Wood Medium)		MY23 (Neo Wood Medium) MK	MY23	MK18 (Laminate: Neo Wood Medium)		MY13 (Neo Wood Medium)	MK38	MK18 (Laminate: Neo Wood Medium)	ZF95
(Neo Wood Medium)	IVINGO	G948 (Edge: Neo Wood Medium)			IVINGO	G948 (Edge: Neo Wood Medium)				G948 (Edge: Neo Wood Medium)	
MY34	MK39	MK19 (Laminate: Neo Wood Dark)		MY24	MK39	MK19 (Laminate: Neo Wood Dark)		MY14	MK39	MK19 (Laminate: Neo Wood Dark)	
(Neo Wood Dark)	INIVOA	G949 (Edge: Neo Wood Dark)	ZF97 (White)	(Neo Wood Dark)	IVINO9	G949 (Edge: Neo Wood Dark)	ZF96 (Silver)	(Neo Wood Dark)	IVIIVOS	G949 (Edge: Neo Wood Dark)	
MBL2	MX61	MX51 (Laminate: Prize Wood Light)	(writte)	MBK2	MX61	MX51 (Laminate: Prize Wood Light)	(Sliver)	MBJ2 (Prize Wood Light)	MX61	MX51 (Laminate: Prize Wood Light)	(Diack)
(Prize Wood Light)	IVIAUI	GE21 (Edge: Prize Wood Light)		(Prize Wood Light)	IVIAUI	GE21 (Edge: Prize Wood Light)			INIVOI	GE21 (Edge: Prize Wood Light)	
MBL3	MX62	MX52 (Laminate: Prize Wood Medium)		MBK3	141D110   MX62	MX52 (Laminate: Prize Wood Medium)	]	MBJ3 (Prize Wood Medium)	141/00	MX52 (Laminate: Prize Wood Medium)	
(Prize Wood Medium)	IVIAUZ	GE22 (Edge: Prize Wood Medium)		(Prize Wood Medium)		GE22 (Edge: Prize Wood Medium)	]		MX62	GE22 (Edge: Prize Wood Medium)	]
MBL4	MBL4 MX63	MX53 (Laminate: Prize Wood Dark)		MBK4 Myco	MX63	MX53 (Laminate: Prize Wood Dark)	]	MBJ4	MX63	MX53 (Laminate: Prize Wood Dark)	
(Prize Wood Dark)	INIVOS	GE23 (Edge: Prize Wood Dark)		(Prize Wood Dark)	IVIADO	GE23 (Edge: Prize Wood Dark)		(Prize Wood Dark)	IVIADO	GE23 (Edge: Prize Wood Dark)	]



### Color

### ■Screen color

Free standing type, L-shaped type Front and side screens, two-tone fabric combination. \*Front and side screens only





,							
Combination code	Fabric / outside	Fabric / inside					
F02B	F002 (Sage)						
F07B	F007 (Huckleberry)						
F10B	F010 (Pumpkin)						
F13B	F013 (Blackberry)	# F F					
F15B	F015 (Grape)						
F25B	F025 (Mushroom)	F024					
F27B	F027 (Chamomile)	Vanilla					
F29B	F029 (Indigo)						

#### Free standing type, L-shaped type Front and side screens (one-tone fabric screen)

### Dimple

















F025 Mushroom

















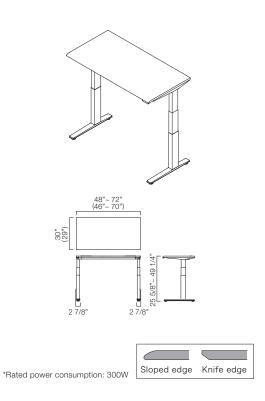


Bench type Fixed screen Color combination code

Combination code	Fabric	Body	Combination code	Fabric	Body	Combination code	Fabric	Body
FZT1	F002 (Sage)		FZS1	F002 (Sage)		FZR1	F002 (Sage)	
FZT2	F007 (Huckleberry)		FZS2	F007 (Huckleberry)		FZR2	F007 (Huckleberry)	
FZT3	F010 (Pumpkin)		FZS3	F010 (Pumpkin)		FZR3	F010 (Pumpkin)	]
FZT4	F013 (Blackberry)		FZS4	F013 (Blackberry)		FZR4	F013 (Blackberry)	
FZT5	F015 (Grape)		FZS5	F015 (Grape)		FZR5	F015 (Grape)	
FZT6	F025 (Mushroom)		FZS6	F025 (Mushroom)		FZR6	F025 (Mushroom)	]
FZT7	F027 (Chamomile)		FZS7	F027 (Chamomile)		FZR7	F027 (Chamomile)	
FZT8	F029 (Indigo)		FZS8	F029 (Indigo)		FZR8	F029 (Indigo)	
FKR1	FXT1 (gray)		FKS1	FXT1 (gray)		FKT1	FXT1 (gray)	
FKR2	FXT2 (beige)	ZF97	FKS2	FXT2 (beige)	ZF96	FKT2	FXT2 (beige)	ZF95
FKR3	FXT3 (dark brown)	(White)	FKS3	FXT3 (dark brown)	(Silver)	FKT3	FXT3 (dark brown)	(Black)
FKR4	FXT4 (indigo)		FKS4	FXT4 (indigo)		FKT4	FXT4 (indigo)	
FKR5	FXT5 (dark green)		FKS5	FXT5 (dark green)	]	FKT5	FXT5 (dark green)	]
FKR6	FXT6 (terracotta)		FKS6	FXT6 (terracotta)		FKT6	FXT6 (terracotta)	]
FKR7	FXT7 (yellow)		FKS7	FXT7 (yellow)		FKT7	FXT7 (yellow)	
FKR8	FXT8 (pale pink)		FKS8	FXT8 (pale pink)		FKT8	FXT8 (pale pink)	]
FKR9	FXT9 (sage)		FKS9	FXT9 (sage)		FKT9	FXT9 (sage)	



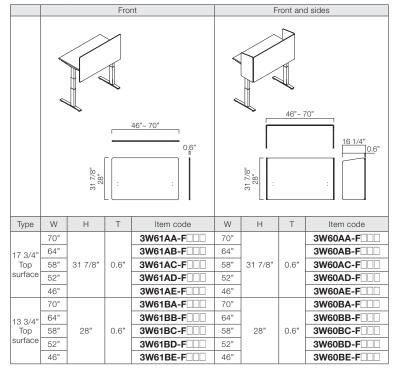
### **Free Standing Type**



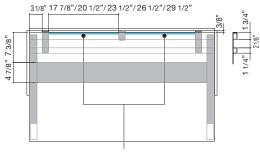
#### ■Table

Contr	Control panel		D	н	Sloped edge	Knife edge
Conti				"	Item code	Item code
		72"(70")			3W20AF-MY□□	3W20FF-MY
	with	66"(64")		49 1/4"	3W20AG-MY□□	3W20FG-MY□□
	indicator	60"(58")	30"(29")	25 5/8"	3W20AH-MY□□	3W20FH-MY□□
		54"(52")			3W20AJ-MY□□	3W20FJ-MY□□
Lever		48"(46")			3W20AK-MY□□	3W20FK-MY□□
type	without	72"(70")		49 1/4"	3W20BF-MY□□	3W20GF-MY□□
		66"(64")			3W20BG-MY	3W20GG-MY□□
	indicator	60"(58")	30"(29")	₹	3W20BH-MY□□	3W20GH-MY□□
	W	54"(52")		25 5/8"	3W20BJ-MY□□	3W20GJ-MY□□
		48"(46")			3W20BK-MY□□	3W20GK-MY□□

### ■Screen (optional)



#### ■Clamp-free zone dimensions



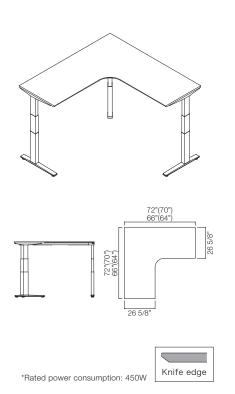
Area where clamping is possible with screen.

#### ■Required items and options

Item	Required / Option	Notes
Table	Required	
Screen	Option	Select according to the type of desk.
Cable guard	Option	Select single or double according to the cable capacity.
Cable tray (large capacity type)	Option	Select according to the type of desk if large capacity needed.
Opposite table connector	Required depending on the conditions	Required when using an opposing layout.
Desktop power unit	Option	
Pedestal	Option	

<sup>●</sup>The dimensions are indicated in inch.

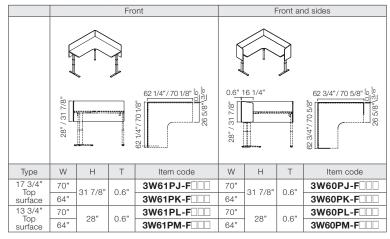
### L-shaped Type



#### ■Table

Contro	ol panel	W	D	Н	Item code
	with indicator	72"×72"(70"×70")	26 5/8"		3W23PN-MY□□
Lever type	000	66"×66"(64"×64")	20 3/8	49 1/4"	3W23PR-MY□□
	without indicator	72"×72"(70"×70")	26 5/8"	25 5/8"	3W23PS-MY□□
		66"×66"(64"×64")	20 3/8		3W23PT-MY□□

### ■Screen (optional)

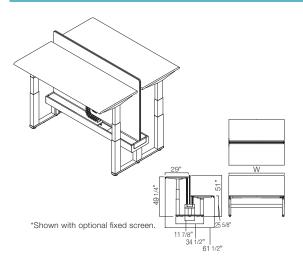


### $\blacksquare$ Required items and options


Item	Required / Option	Notes	
Table	Required		
Screen	Option	Select according to the type of desk.	
Cable guard	Option	Select single or double according to the cable capacity.	
Cable tray (large capacity type)	Option	Select according to the type of desk if large capacity needed.	
Opposite table connector	Required depending on the conditions	Required when using an opposing layout.	
Desktop power unit	Option		
Pedestal	Option		



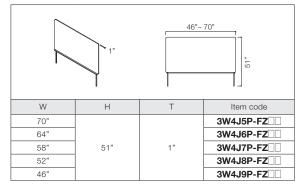
### **Bench Type**



\*Rated power consumption: 600W (300W per seat)



#### ■Fixed screen (optional)



#### ■Table

Cant	Control panel		_	Н	Sloped edge	Knife edge
Cont	roi panei	W	D	Н	Item code	Item code
		72"(70")			3W22AF-MY□□	3W22FF-MY□□
	with	66"(64")	61 1/2"	49 1/4" 25 5/8"	3W22AG-MY□□	3W22FG-MY□□
	indicator	60"(58")			3W22AH-MY□□	3W22FH-MY□□
		54"(52")			3W22AJ-MY□□	3W22FJ-MY□□
Lever	<u> </u>	48"(46")			3W22AK-MY□□	3W22FK-MY□□
type		72"(70")			3W22BF-MY	3W22GF-MY□□
	without	66"(64")		49 1/4"	3W22BG-MY□□	3W22GG-MY□□
	indicator	60"(58")	61 1/2"	₹	3W22BH-MY	3W22GH-MY
	\ <u>\</u>	54"(52")		25 5/8"	3W22BJ-MY□□	3W22GJ-MY□□
		48"(46")			3W22BK-MY□□	3W22GK-MY□□

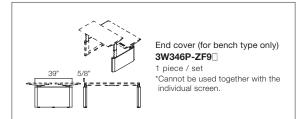
\*With standard cable guards (two pieces)

#### ■Individual screen (optional)

	Front					F	ront and	d sides
		27 7/8" 24"	46"~ 70		46"-70" :::: 50 12 20 0.6"			
Type	W	Н	Т	Item code	W	Н	Т	Item code
	70"			3W61GA-F	70"			3W60GA-F□□□
17 3/4"	64"	1		3W61GB-F	64"			3W60GB-F□□□
Тор	58"	27 7/8"	0.6"	3W61GC-F□□□	58"	27 7/8"	0.6"	3W60GC-F□□□
surface	52"			3W61GD-F□□□	52"			3W60GD-F□□□
	46"			3W61GE-F	46"	1		3W60GE-F
	70"			3W61HA-F□□□	70"			3W60HA-F□□□
13 3/4"	64"			3W61HB-F	64"		0.6"	3W60HB-F
Тор	58"	24"	0.6"	3W61HC-F	58"	24"		3W60HC-F
surface	52"	]		3W61HD-F	52"	1		3W60HD-F
	46"			3W61HE-F	46"			3W60HE-F

\*Individual screen and fixed screen cannot be used together.

#### ■End cover (optional)



#### ■Required items and options

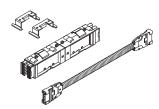
Item	Required / Option	Option
Table	Required	
Screen	Option	Select according to the type of desk. Only one can be selected.
End cover	Option	
Power source cable : Module kit	Required	Select one set for each desk according to the type of desk.
Power source cable : Receptacle	Required	Select a total of four for each desk according to the electrical circuit.
Power source cable : Power infeed	Required	Select one each according to the length of the required cable (from the floor to the starting position).
Wiring duct cover	Required	Select according to use of a center panel and type of desk.
Cable tray (large capacity type)	Option	Select according to the type of desk if large capacity needed.
Desktop power unit	Option	
Pedestal	Option	

<sup>●</sup>The dimensions are indicated in inch.



#### **Power Source Cable**

#### (1) Module kit for each width



Bench W	Item code
72"(70")	3P51AA-Y647
66"(64")	3P51AB-Y647
60"(58")	3P51AC-Y647
54"(52")	3P51AD-Y647
48"(46")	3P51AE-Y647

<sup>\*</sup>Select according to the bench width.
\*Order one set for each bench set.

### (3) Hardwire power infeed



W	Item code
240"	3P11LP-Y647
120"	3P11MP-Y647
72"	3P11NP-Y647

#### (2) Duplex Receptacle (15 Amp)



Circuit	Item code
1	3P11UP-Y□□□
2	3P11VP-Y□□□
3	3P11WP-Y□□□
4	3P11XP-Y□□□

\*YF97 (White), YF96 (Gray), YF95 (Black)
\*Order 4 receptacles for each module kit.

#### (4) Wiring duct cover

For use wi	thout fixed screen	For use	with fixed screen	
\$				
Bench W	Item code	Bench W	Item code	
72"(70")	3W7A0Y-ZF9	72"(70")	3W9VAA-ZF9	
66"(64")	3W7A1Y-ZF9	66"(64")	3W9VAB-ZF9	
60"(58")	3W7A2Y-ZF9	60"(58")	3W9VAC-ZF9	
54"(52")	3W7A3Y-ZF9	54"(52")	3W9VAD-ZF9	
48"(46")	3W7A4Y-ZF9	48"(46")	3W9VAE-ZF9	

\*ZF97 (White), ZF96 (Silver), ZF95 (Black)

### **Electrical Diagram**


- Utilizes 8-wire, 4-circuit electrical module system as power source for each outlet in wiring duct.
- For every power infeed of 4-circuit electrical module system a 3 + 1 configuration is available as standard.
- All electrical module systems need to be installed in field with the back-to-back height adjustable table by furniture installer.
- 20-amp hardwire power infeed only. A licensed electrician is required to complete hardwire connections to building's power source.
- Hardwire power infeed is having 3 length (72"/120"/240") as standard. Other length hardwire power infeed is available as an option.
- Hardwire power infeed is flexible metal conduit as standard. Liquid-tight conduit option available.
- Neutral (White) wires are 10 gauge, hot and ground wires are 12 gauge.
- When specify, receptacles must be specified separately.
- Power source cables and desktop power outlets are UL listed for upholding strict safety standards.

#### Chicago Electrical Requirements

The city of Chicago may require hardwiring of electrical components. For Chicago applications, please contact your local representatives or dealerships.

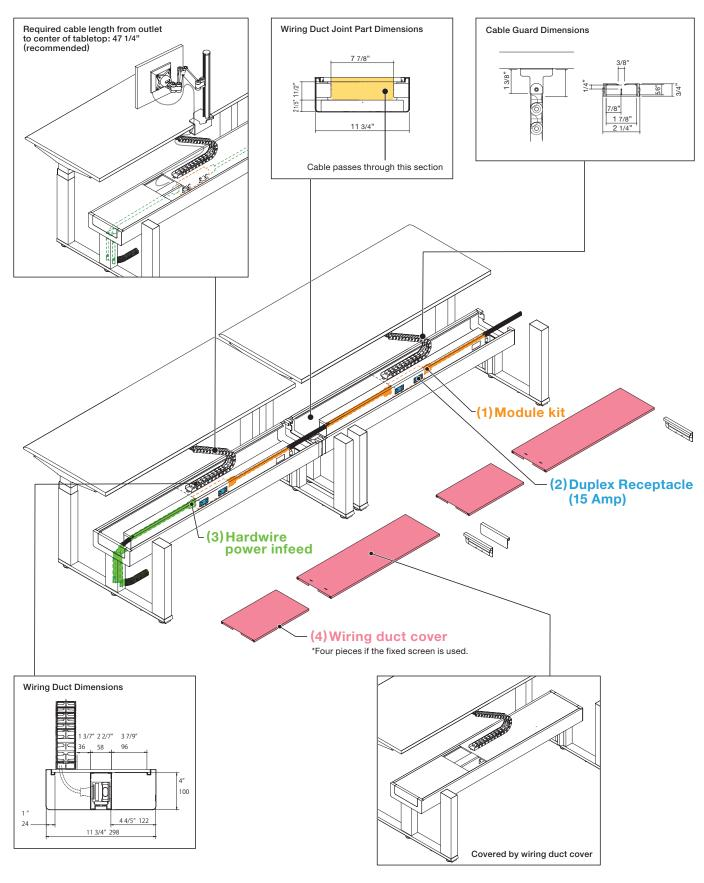
### Other Municipality Electrical Requirements

Other metropolitan areas besides Chicago may have special electrical requirements as well. Consult a local electrical contractor for proper code compliance information.



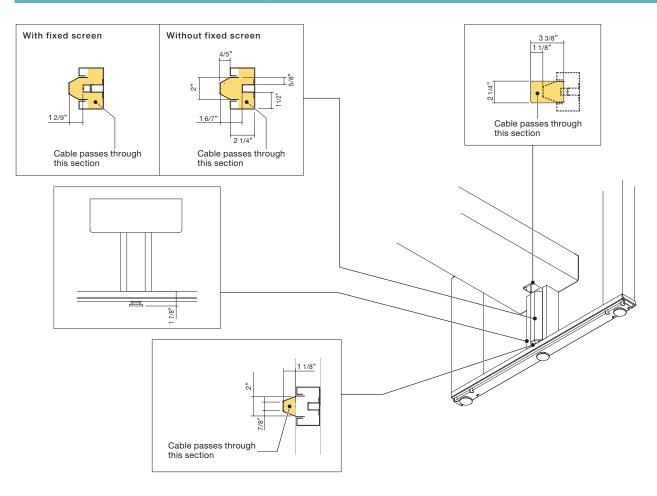


### **Cable Routing Diagram**

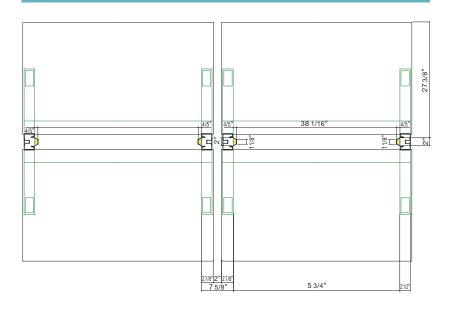




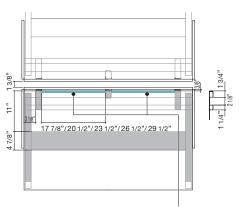
### **Effective Dimensions From The Leg To The Duct**



### **Power Infeed Floor Entry Location**



### **Clamp-free Zone Dimensions**



Area where clamping is possible with individual screen.

### **Options**

# ■Cable guard (Free standing type / L-shaped type)



Single duct type cable guard

3W641Y-ZF□□

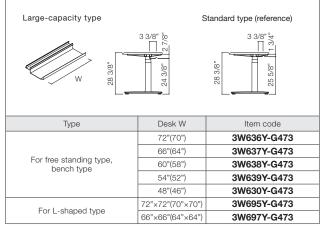
Double duct type cable guard

3W646Y-ZF□□

ZF95 (Black) ZF96 (Silver) ZF97 (White)

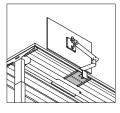
\*Prepare a cable with a length of 59".

#### ■Cable tray (large-capacity type)



<sup>2</sup> piece / set G473 (Black)

### ■ Reinforcement bracket for display arm



For Free standing type For Bench type

For Free standing type

3W921P-Z25

For Bench type 3W926P-Z25

\*Only one bracket can be installed on each desk.

### ■Opposite table connector



For Free standing and L-shaped types

3W971Y-G□□□

2 pieces / set

When laying out desks opposite each other, attach these connectors to the end legs. Please order enough connectors for the number of end legs you wish to connect.

G975 (Neo White) G204 (Black) G636 (Skip Gray)

### ■Floor fixing bracket



### 3W990Y-Z606

4 pieces / set

Z606 (Skip Gray)

- \*Fixed on the floor and grab the leveler of the table base.
- \*Screws are not supplied.

#### ■Desktop power unit



Power×3 3P13AY-Y□□□ Cable length:120" Y707 (White) Y708 (Black)



Power×2, USB×2 3P13BY-Y□□□ Cable length:120" Y707 (White) Y708 (Black)

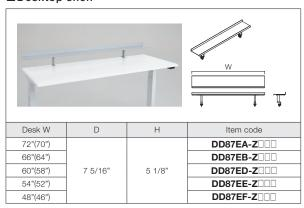
<sup>\*</sup>Replace the cable tray included in the desk (standard type) with this tray.

<sup>\*</sup>The only wagon model that can be used in combination with the large-capacity type is the stool wagon (with a drawer + a pen tray).



### **Options**

#### ■Desktop shelf

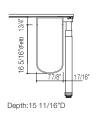


Maximum loading capacity : 11lbs (5kg)

Z975 (Neo White), Z637 (Skip Silver), Z25 (Black)

### ■Felt storage

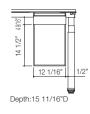




DD54BA-ZF9 Maximum loading capacity: 11lbs (5kg)

### ■Felt storage with a metal drawer







The drawer comes with a lock. You can use it to store stationery and other valuable items.

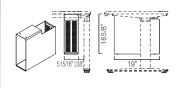
For Free standing type, L-shaped type 27 5/8"D models

### DD54AA-ZF9□

Maximum loading capacity : 11lbs (5kg) Usable inside dimensions of the drawer: 8 11/16"W×10"D×2 11/16"H Lock included For the 27 5/8"D Bench type DD54AC-ZF9

#### ■Metal storage





For Free standing type, L-shaped type

3S800Y-ZF9 For Bench type

3S801Y-ZF9□ Common colors: ZF97 (White), ZF96 (Silver), ZF95 (Black)

57/8"W×187/8"D×165/8"H Maximum loading capacity : 33lbs (15kg) Applicable PC size: 45/16"W or less, 13 3/4"H or less, 16 1/8"D or less

<sup>\*</sup>Clamp-mount.

<sup>\*</sup>Smaller shelves than the desk can also be installed.



### **Options**

#### ■Pencil drawer



External		Usable				Installation capacity				
	dimensions insi		inside dimensions		Туре	Item code	Free standing type	L-shaped type	Bench type	
W	D	Н	W	D	Н			30"(29")D		30"(29")D
	15 3/4"	1 9/16"		13 11/16"	1 1/4"	Shallow	DD48NC-Z606 / Z25	1	Not installable	Not installable
	15 3/4	2 3/16"		13 1/4"	2"	Deep	DD48ND-Z606 / Z25	1	Not installable	Not installable
20 1/16"	1113/16"	1 9/16"	16 7/8"	10 3/16"	1 1/4"	Shallow	DD48NH-Z606 / Z25	1	2	1
20 1/10	1113/10	2 3/16"	10 7/6	9 13/16"	2"	Deep	DD48NJ-Z606 / Z25	1	2	1
	9 7/8"	1 9/16"		8 1/4"	1 1/4"	Shallow	DD48EG-Z606 / Z25	Not installable	Not installable	1
	9 7/6			7 13/16"	2"	Deep	DD48EH-Z606 / Z25	Not installable	Not installable	1

Lock and cable hole included.

Z606 (Skip Gray) Z25 (Black)

#### ■Pedestal



Pedestal side handgrip 3W33AA-Z□□□

15 3/8"W×22 7/8"D×22 1/8"H



Pedestal front handgrip 3WC3AA-Z□□□

15 3/8"W×22 7/8"D×22 1/8"H

Inside dimensions: Upper Pen tray drawer 12 1/2"W×17 5/8"D×1 5/8H, Center Ordinary drawer 12 1/2"W×17 1/4"D×7"H, Lower filing drawer (A4 size) 12 1/2"W×20 1/2"D×10 3/8"H

Common specifications: An all-locking key (with lock / release display), caster stoppers, rollers for overturning prevention, a latch. Each filing drawer or ordinary drawer has one partition plate. Common colors: Z25 (Black), Z637 (Skip Silver), Z975 (Neo White)



Pedestal with a drawer + a pen tray 3W31BZ-Z□□□

15 3/8"W×22 7/8"D×15 3/4"H

With two partition plates and a latch (filing drawer), an all-locking key (with lock / release display), caster stoppers, rollers for overturning prevention



Stool pedestal With a drawer + a pen tray, side handgrip 3W31BX-Z□□□

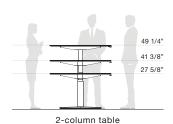
15 1/2"W×22 7/8"D×17 3/8"H

With two partition plates, a latch (filing drawer), an all-locking key (with lock / release display), caster stoppers, rollers for overturning prevention, a pen tray drawer (inside dimensions: 12 1/2"W×17 5/8"D×1 5/8H), a B4/A4 filing drawer (inside dimensions: 12 1/2"W×20 1/2"D×11 1/2"H)



### Conference-table

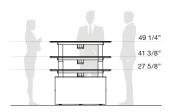
### **Basic Table Specifications**



The tabletop height of the meeting table can be adjusted within the range from 27 5/8" to 49 1/4".

- \*With a safety reverse function that moves the desk approximately 1 inch backward (approximately 1 1/8" when the desk is moved slowly) immediately when the desk hits an obstacle as standard \*Rated voltage 120 Y, rated frequency 60Hz \*Rated power consumption: 300W

### **Basic Table Specifications (wide type)**



4-column table [wide type]

The tabletop height of the meeting table (wide type) can be adjusted within the range from 27 5/8" to 49 1/4".

- \*With a safety reverse function that moves the desk approximately 1 inch backward (approximately 1 1/8" when the desk is moved slowly) immediately when the desk hits an obstacle as standard \*Rated voltage 120 Y, rated frequency 60 Hz \*Rated power consumption: 600W

#### ■Control panel





The lever type control panels allow you to lift or lower the desk more intuitively. You can select from two versions: the one with indicator including a height display and a memory function which allows you to save your three preferred heights, the simpler one without indicator which only includes a lifting and lowering function.

#### ■7 tabletop colors



The entire circumference is equally curved. The molded resin structure gives the surface a soft feel.

#### ■Cable opening



The cable cover can be opened and closed. A spacious opening allows you to store power strips and similar equipment inside. When not using the cable duct, use the cover to close it completely.

### Color

\*Common with the wide type

#### ■Leg color







#### ■ Table top color \*Anti-fingerprint laminate









MX51\* Prize Wood Light MX52\* Prize Wood Medium



MX53\* Prize Wood Dark

#### Table combination code

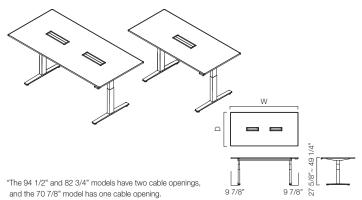
Combination	Part name / code			Combination	Combination Part name / code			Combination		Part name / code	
code		Table top	Body	code	Table top Body			code		Body	
MY30	MY01	MG07 (Laminate: White)		MY20	MY01	MG07 (Laminate: White)		MY10	MY01	MG07 (Laminate: White)	
(White)	IVITUT	GC70 (Edge: Pale Gray)		(White)		GC70 (Edge: Pale Gray)		(White)	IVITOT	GC70 (Edge: Pale Gray)	
MY32	MK37	MK17 (Laminate: Neo Wood Light)		MY22 (Neo Wood Light) MK3		MK17 (Laminate: Neo Wood Light)		MY12	MK37	MK17 (Laminate: Neo Wood Light)	
(Neo Wood Light)	IVINO	G947 (Edge: Neo Wood Light)				G947 (Edge: Neo Wood Light)		(Neo Wood Light)	IVINO	G947 (Edge: Neo Wood Light)	
MY33	MK38	MK18 (Laminate: Neo Wood Medium)	MY23 (Neo Wood Medium) (Neo Wood Medium) (Neo Wood Medium)  MK38  MK18 (Laminate: Neo Wood Medium)  G948 (Edge: Neo Wood Medium)		MIZOO	MK18 (Laminate: Neo Wood Medium)		MY13	MK38	MK18 (Laminate: Neo Wood Medium)	
(Neo Wood Medium)	INILYOO	G948 (Edge: Neo Wood Medium)				(Neo Wood Medium)	IVINGO	G948 (Edge: Neo Wood Medium)			
MY34	MK39	MK19 (Laminate: Neo Wood Dark)	MY24 MK00		MK39	MK19 (Laminate: Neo Wood Dark)		MY14 (Neo Wood Dark)	MK39	MK19 (Laminate: Neo Wood Dark)	ZF95 (Black)
(Neo Wood Dark)	INIVOA	G949 (Edge: Neo Wood Dark)	ZF97 (White)	' I(Neo Wood Dark)		G949 (Edge: Neo Wood Dark)	ZF96 (Silver)			G949 (Edge: Neo Wood Dark)	
MBL2	MX61	MX51 (Laminate: Prize Wood Light)	(Willie)	MX51 (Laminate: Prize Wood Light)		(OllVCI)	MBJ2	MX61	MX51 (Laminate: Prize Wood Light)	(Didok)	
(Prize Wood Light)	IVIAUI	GE21 (Edge: Prize Wood Light)		(Prize Wood Light)	MX61	GE21 (Edge: Prize Wood Light)		(Prize Wood Light)	INIVOI	GE21 (Edge: Prize Wood Light)	
MBL3	MX62	MX52 (Laminate: Prize Wood Medium)		MBK3	MX62	MX52 (Laminate: Prize Wood Medium)		MBJ3	MX62	MX52 (Laminate: Prize Wood Medium)	
(Prize Wood Medium)	IVIAUZ	GE22 (Edge: Prize Wood Medium)		(Prize Wood Medium)		GE22 (Edge: Prize Wood Medium)		(Prize Wood Medium)	IVIAUZ	GE22 (Edge: Prize Wood Medium)	1
MBL4	MX63	MX53 (Laminate: Prize Wood Dark)	WIBICT MX63			MBJ4	MX63	MX53 (Laminate: Prize Wood Dark)			
(Prize Wood Dark)	IVIADO	GE23 (Edge: Prize Wood Dark)			(Prize Wood Dark)		INIVOS	GE23 (Edge: Prize Wood Dark)			



# Conference-table

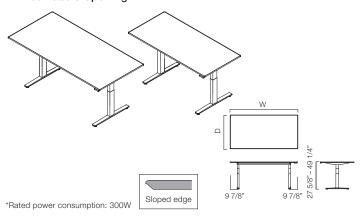
### 2-column Table

#### With cable opening



Cable opening	Cor	ntrol panel	W	D	Н	Item code						
				with indicator	94 1/2"	47 1/4"		3W27AE-MY□□				
			82 3/4"	43 3/8"		3W27AF-MY□□						
Yes	Lever	V	70 7/8"	35 1/2"		3W27AG-MY□□						
162	type	without indicator	94 1/2"	47 1/4"		3W27BE-MY□□						
		without indicator	82 3/4"	43 3/8"		3W27BF-MY□□						
			70 7/8"	35 1/2"	49 1/4"	3W27BG-MY□□						
								with indicator	94 1/2"	47 1/4"	27 5/8"	3W27CE-MY□□
		with indicator	82 3/4"	43 3/8"		3W27CF-MY□□						
No	Lever	000	70 7/8"	35 1/2"		3W27CG-MY□□						
INO		ith out in dispter	94 1/2"	47 1/4"		3W27EE-MY□□						
		without indicator	82 3/4"	43 3/8"		3W27EF-MY□□						
			70 7/8"	35 1/2"		3W27EG-MY□□						

### Without cable opening





### ■Required items and options

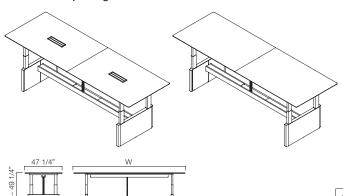
Sloped edge

\*Rated power consumption: 600W

Item	Required / Option
Table	Required
Vertical cable guard	Option

### 4-column Table (wide type)

### With cable opening



Cable opening	Coi	ntrol panel	W	D	Н	Item code								
		with indicator	141 3/4"			3W27KF-MY□□								
Yes	Lever	000	118 1/8"	47 1/4"	49 1/4"	3W27KH-MY□□								
162	type	without indicator	141 3/4"	47 1/4	27 5/8"	3W27LF-MY□□								
			118 1/8"			3W27LH-MY□□								
	Lever type	Lever	Lever	Lever	Lever	Lever	Lever	Lever	Lever	with indicator	141 3/4"			3W27KK-MY□□
No										Lever	Lever	( see	118 1/8"	47 1/4"
l NO   t		without indicator	141 3/4"	47 1/4	27 5/8"	3W27LK-MY□□								
		118 1/8"				3W27LL-MY□□								

\*With integraded cable guides

## okamura

### **OKAMURA CORPORATION**

International Sales & Marketing Div. 2-14-27, Akasaka, Minato-ku, Tokyo 107-0052, JAPAN Tel: +81-3-5561-4085 Fax: +81-3-5561-4086 The products listed in this catalog are available as of July 2019. Please note that specifications, dimensions, and colors are subject to change without notice. The colors of the actual products may differ somewhat from the colors shown in the catalog, depending on printing conditions.